# **Dream Report**

## **Reporting Software**

www.pcvuesolutions.com

Distribué par :



Contact : hvssystem@hvssystem.com

Tél : 0326824929 Fax : 0326851908

Siège social : 2 rue René Laennec 51500 Taissy France

www.hvssystem.com

GE

CHINA

GERMANY

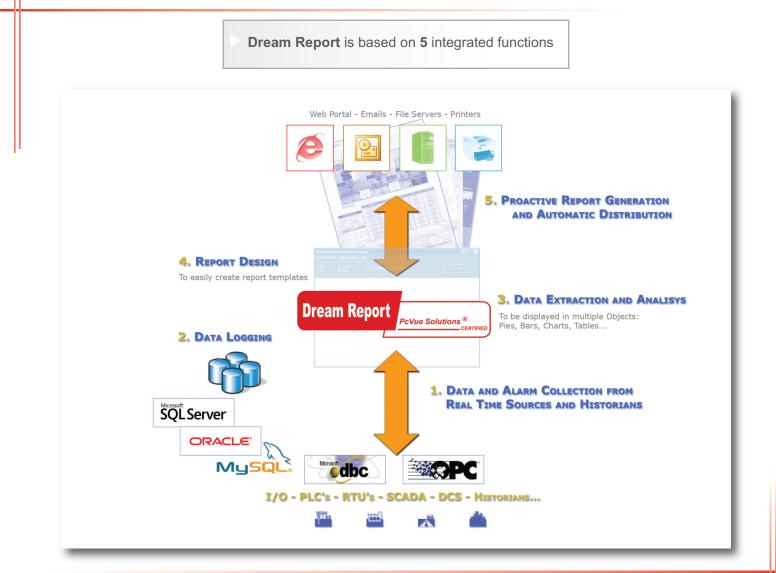
JAPAN

ITALY

MALAYSIA



# **Dream Report**



#### 1. Data Collection

• **Dream Report** integrates a robust communication kernel to collect Data and Alarms from multiple Real Time and Historian Sources.

• **Dream Report** uses OPC, OLE and ODBC standards to ensure a common interface between sources from different suppliers.

• Dream Report is provided with PcVue dedicated drivers, through Web Services.



#### **PcVue Native support :**

- Access to PcVue's real time data, alarms and historical data, locally or remotely (via an intranet or the Internet) using PcVue's Web Services
- Native support of the HDS database via Dream Report's standard ODBC driver
- Access to PcVue's real time data via the OPC client driver
- Access to PcVue's proprietary historical database is also included

#### 2. Data Logging

Dream Report integrates a powerful historian to log by groups, data and alarms from:

- Dream Report Analytics defined in reports
- Real Time Data Sources connected

**Dream Report** enables to define unlimited groups with specific logging conditions for each to get clean and accurate data in the database.

**Dream Report** log data by default on MSDE from SQL Server, but users can select any other open database such as Oracle, MySQL, Access...

**Objets Dream Report** 

#### 3. Report Generation

#### Automatic Mode

Report generation and distribution can be executed on event and on advanced scheduling.

#### **Manual Mode**

Dynamic Report Generator (DRG) is an external application that enables to manually change the reports time settings and to generate new report on demand at anytime.

#### 4. Dream Report Objects

#### **Text Representation**

Enables to easily extract and display analysis from historian databases.

#### List of statistics available:

- Current valueIntegralLast valueDurationFirst valueUptimeMinimum valueDowntimeMaximum valueRuntimeAverageOn CounterWeighted AverageOff CounterSumOn/Off Counter
- Status Alarm Counter Logged Counter Availability Deviation Timestamp Free SQL Query

#### Tables

- Dream Report offers multiple options to extract Data and Alarms in different tables.
- Users can select preformated tables or create their own with the SQL table.
- STEP table enables to extract and display analytics from any step period in few clicks.



#### Bars and Pies

**Dream Report**'s Bars and Pies allow to display various Statistical values and Alarms in nice views with advanced visualization (%, legend, values...)

#### Charts

Users can define time based or XY charts. They can combine charts from different timeframes to visualize and compare results fast (production, processes, ...).Moreover the chart object supports different type of data (value, average value, linear regression). Users can display and adjust automatically or manually mutiple scales.



Report Generati	on	
-----------------	----	--



#### The User Interface

**Dream Report** is designed to be the simplest and most intuitive solution available in the market, shrinking project development and modification. Its unique user interfaces is made of 4 modules:

- Dream Report Studio: to develop and configure projects
- Dream Report Run Time: to execute projects
- Dynamic Report Generator: to generate new reports on demand
- Dream Report Web Portal: to access to any reports from a web browser

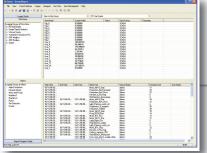
#### **Dream Report Studio**

**Dream Report** is a secured and multilingual software that enables to develop multiple reporting projects. To facilitate project engineering but also to protect critical configuration such as the communication, the studio is divided in 2 sections named the Logger and the Designer.

#### Logger Studio

In the logger studio, users define all the connectivity with the data sources and the logging groups of tags and alarms to be archived in **Dream Report**'s history.

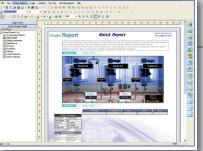
The Logger studio also enables to visualize all



real time data exchange between **Dream Report** and the Data sources.

#### **Designer Studio**

The Designer Studio is based on standard interface and toolbars, with drag and drop data extraction objects making the taking in hand very fast. It supports unlimited number of reports, that



can be saved as templates for further use.

#### **Dream Report Run Time**

Reporting projects are executed by **Dream Report** Run Time. To generate and distribute reports proactively, the Run Time as to run permanently. The user interface shows the list of reports to be excecuted and the current status for each one. It also enables to select any report and generate it instantly with the last updated values.

#### Dream Report Run Time Manages:

- The security and all access rights
- Data acquistion to real time sources
- Data logging in any standard databases (by default MSDE)
- Data extraction from Historians or from Dream Report History
- Permanent calculation of all analytics defined in reports
- Proactive report generation
- Automatic report distribution
- Dynamic Report Generator to generate reports on demand
- Dream Report Web Portal to visualize all reports archived and to generate new reports over the Internet/Intranet.

Date: 16.11.2006 Time: 09:34:50		Current Status RUNNING			STOP	
ument Project	C:\Program Files\	0DS\Dream Re	port/Project/Demo/Demo.	dit	Change	
					Reload Project	
	List of Rep	orts in Process				
Select All	Activate	Report Name	Next Execution Time	Status	Last Report Time	^
o capor Par		Water Treat	Thu, Nov 16 21:34:04	Waiting		10
Unselect All		Water Prod	Thu, Nov 16 21:34:04	Waiting	Thu, Nov 16 09:34:28	
		Refinery	Thu, Nov 16 21:34:04	Waiting	Thu, Nov 16 09:34:40	
		Production	Thu, Nov 16 21:34:04	Waiting		
Generate		Oil & Gas	Thu, Nov 16 21:34:04	Waiting		
		Maintenance	Thu, Nov 16 21:34:04	Waiting	Thu, Nov 16 09:34:33	
Open report file			Thu, Nov 16 21:34:04	Waiting		
			Thu, Nov 16 21:34:04	Waiting		-
	<	D D	The No. 10 01-04-00	\$17+30+=	)	i.
	Hide		Exit		Help	0
	Hide		Exit		Help	Ø

Dream Report Run Time

#### **Dynamic Report Generator**

With Dynamic Report Generator (DRG), users can select any report template running in the Run Time and generate a new report on demand instantly. This module is available as a standard windows application (generate.exe), a Web application and as an Active X component (AXC\_ODS\_Generate) to be integrated on PcVue application for example.

#### DRG offers multiple options to generate reports "On Demand":

- It can generate reports with their original settings to get up-to-date values
- Or modify the following settings options before execution.



Dream Report Generator

#### Change CPU Clock

To replay previous reports, without changing any object configuration

**Change Time Period** 

Means forcing each object defined with new time period settings.

Absolute/Relative Time (ex: from Jan 1, at today)

Fixe Period (ex: Last month)

Batch Name (select directly the Batch ID)

#### **Dream Report Web Portal**

**Dream Report** Web Portal is ideal for distributing and sharing reports over the Internet/Intranet. Users can easily browse and display PDF reports from the current project running or generate new reports on Demand using Web DRG. It can be customized and integrated in other web portals.

#### **Dream Report Web Portal Base Functionnalities**

- Password protected
- Multiple concurent users
- Multiple Dream Report Stations accessibility
- Manages access rights and display only authorized reports
- Enables to access and visualize any report archived
- Enables to generate new reports
- Multilingual



Dream Report Web Portal

#### **Dream Report Web Portal Key Benefits**

• Dream Report Web Portal is ideal for improving global asset management and facilitate business decision by providing proactively up-to-date reports.

- It can be used by any operators, managers, executives but also by customers, organizations and suppliers that wants to be permanently connected and interact with the field.
- Dream Report turns data into valuable information, DR Web provide it to you anywhere.



#### Major Dream Report's Key Differences and Benefits

#### **The Simplest Solution**

Dream Report Studio position Dream Report as the most intuitive and easy to use reporting solution available in the market. Specialy designed for industrial automation, a one day training is sufficient to generate advanced reports.

Dream Report doesn't require any IT or programming skills. Configuration is done through simples interfaces, menus and friendly dialog boxes.

Moreover it reduces significantly project development time and simplifies project modification.

#### **Generates Secured PDF and Export to Excel**

By default Dream Report generates secured PDF reports to respond to regulatory. It also integrates a simple export mechanism to MS Excel that doesn't require any code, script or macro.

#### **Object Library for Industrial Automation**

Being designed for industrial Automation, Dream Report

offers unique statistical objects to extract specific processes metrics and data analysis.

#### Dream Report puts it All Together

No more integration between programs will be required

- Data Collection Report Generation
- Report Design Data Extraction & Analysis
- Data Logging
- Report Distribution

to collect, extract and publish data from data sources.

Dream Report integrates all functions in one single and user friendly software solution:

Dream Report is a fully integrated reporting software solution.

#### **Respond to E.I.I Requirements**

Dream Report enables archiving of clean and accurate data in the customers specified database for further Enterprise Information Integration.

#### **Multilingual Product**

Dream Report enables to change language online and allows to add new languages or change product terminology.

#### **Secured Environment**

It also integrates an User Management module to protect project development but also to define report's access rights.







### Time and Batch based Reports

Dream Report supports both batch and time based type of reports. It also enables

to combine in reports objects with different period settings. It will be for example possibe to compare 2 different batches in a chart.



Site web : www.hvssystem.com



#### **ABOUT US**

Founded in 1981, ARC Informatique is a privately held company with its headquarters in Sevres, Paris area, France. The company develops and markets industrial software. Originally designed for the process and manufacturing industries, the software now also caters for infrastructures (tunnels

and motorways), water (treatment stations, potable water distribution), transport (tramways, trains and airports), building management systems (BMS) and power generation & distribution. In 2008, Arc Informatique launched the PcVue Solutions offer of software, hardware and application support as a global service to the market.



ISO 9001:2000 certified 2003. the since July company has an international presence via direct sales offices in the

USA, Europe and Asia plus a network of distributors as a sales channel. Arc Informatique has OEM agreements with Jumo, Veolia Water Division, Quantum Automation, Schneider Electric and PcVue Solutions is a suite of software and hardware for visualisation, control, management and data analysis for industrial, building, infrastructure and utilities applications.

PcVue - HMI/SCADA software WebVue - Web access solution PlantVue - Stand alone HMI solution FrontVue - Graphical user interface **Dream Report - Reporting tool** IntraVue - Industrial Ethernet diagnosis software Alert - Industrial on call management system Ethernet Direct - Industrial Ethernet switches

Yokogawa that allow these companies to ship versions of the PcVue Solutions offer under their own brands. To date, over 40,000 licenses have been installed worldwide.

#### OFFICES

FRANCE ARC Informatique - Headquarters and Paris office 2 avenue de la Cristallerie - 92310 Sèvres - France tel + 33 1 41 14 36 00 - fax + 33 1 46 23 86 02 - hotline: Tel +33 1 41 14 36 25 email: arcnews@arcinfo.com - web: www.pcvuesolutions.com

FRANCE - Aix Office tel + 33 4 42 52 36 83 fax + 33 4 42 29 74 55 email: arcaix@arcinfo.com

CHINA PcVue China **Representative Office** 369 Jiangsu Road, ZhaoFeng Building 17A, 200050 Shanghai tel + 86 21 5240 0280 fax + 86 21 5240 0082 email: china@pcvue.com.cn

SINGAPORE PcVue Sea 371 Beach Road #02-12 Keypoint Singapore 199597 tel + 65 6396 9186 fax + 65 6296 0943 email: pcvuesea@pacific.net.sg web: www.pcvue-sea.com hotline: + 60 3 7957 5187

FRANCE - Grenoble Office tel + 33 4 76 18 73 01 fax + 33 4 76 41 06 71 email: arcgrenoble@arcinfo.com

**GERMANY** PcVue GmbH Mohnweg 2 A 84079 Bruckberg Deutschland tel + 49 8765 938 435 fax + 49 8765 938 437 email: info@pcvue.de web: www.pcvue.de

SWITZERLAND PcVue GmbH Harzachstrasse 2b 8404 Winterthur Switzerland tel + 41 52 682 19 38 fax + 41 52 682 19 58 email: info@pcvue.ch web: www.pcvue.ch

FRANCE - Lyon Office tel + 33 4 78 35 93 93 fax + 33 4 78 35 35 92 email: arclyon@arcinfo.com hotline: + 33 4 78 35 93 54

ITALY PcVue Srl Linate Business Park Via Rivoltana, 35 20096 Pioltello - Mi Italv tel /fax +39 02 9267248 email: info@pcvue.it web: www.pcvue.it

UK Control Technology International **Regal Chambers** 49/51 Bancroft, Hitchin Hertfordshire, SG5 1LL England tel + 44 1 462 45 77 00 fax + 44 1 462 45 33 77 email: info@ctiweb.co.uk web: www.ctiweb.co.uk

FRANCE - Strasbourg Office tel + 33 3 88 21 02 10 fax + 33 3 88 21 02 11 email: arcstrasbourg@arcinfo.com

MALAYSIA PcVue Sdn Bhd Unit 311, block B, Phileo Damansara 1 No. 9 Jln 16/11 46350 Petaling Jaya - Selangor Malavsia tel + 60 3 7957 5187 fax + 60 3 7958 8760 email: c.vilenstein@arcinfo.com

USA PcVue Inc 10 Tower Office Park, Suite # 204 Woburn, MA 01801 - USA tel + 1 781 569 0646 fax + 1 781 569 6105 email: pcvueinc@arcinfo.com web: www.pcvueinc.com

ALSO DISTRIBUTORS/RESELLERS: Argentina, Australia, Benelux, Brazil, Canada, Chile, China, Finland, Greece, India, Indonesia, Italy, Kuwait, Latvia, Lithuania, Malaysia, Morocco, Pakistan, Poland, Portugal, Russia, South Africa, Spain, Syria, Taiwan, Thailand, Tunisia, Turkey, UAE, Ukraine, Venezuela etc.

